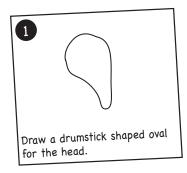
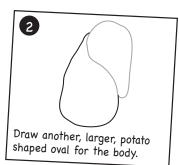




Follow the directions below to draw the character Frankenweenie! All you need is: A Pencil | A Fine Black Pen | Eraser | A Piece of Paper!

BLOCK OUT THE SHAPES » Draw these first 4 steps Lightly in pencil













Draw large eyebrows and color them black

Color in the nose black

> dd patches, one with dots and another without.

Add stitch mark onto the face, body and around the mouth.

